INTEGRATED POSTSECONDARY EDUCATION DATA FEEDBACK REPORT 2022

Selected factors for institutional performance.

Presented to Central Community College's Board of Governors as evidence of Student Success

By Dr. Candace Walton, VP of Innovation & Instruction

Created by Central's Institutional Effectiveness Department

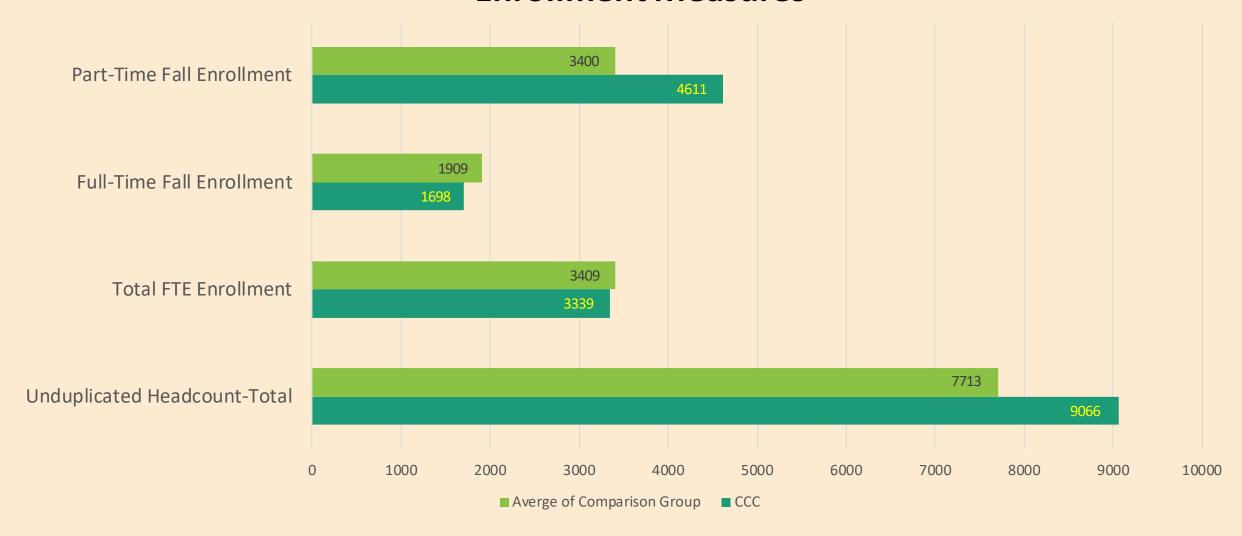


Central Community Colleges' custom comparison group:

- Colorado Mountain College (Glenwood Springs, CO)
- Des Moines Area Community
 College (Ankeny, IA)
- Hutchinson Community College (Hutchinson, KS)
- Independence Community College (Independence, KS)
- Iowa Central Community College (Fort Dodge, IA)
- Iowa Lakes Community College (Estherville, IA)
- Iowa Western Community College (Council Bluffs, IA)
- Metropolitan Community College Area (Omaha, NE)

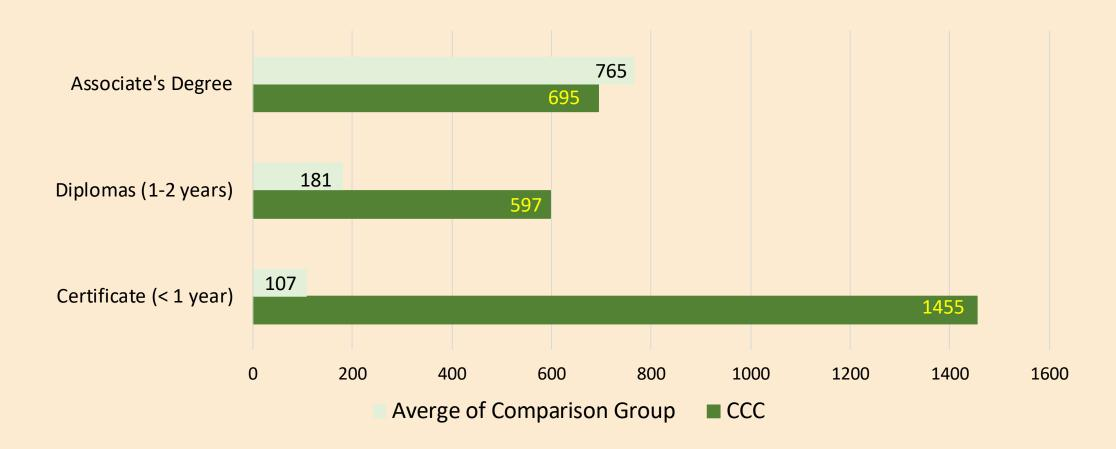
- Mid-Plains Community
 College (North Platte, NE)
- Northeast Community College (Norfolk, NE)
- Ozarks Technical Community College (Springfield, MO)
- Pikes Peak Community
 College (Colorado Springs, CO)
- Southeast Community College Area (Lincoln, NE)
- Western Nebraska Community College (Scottsbluff, NE)
- Wichita State University-Campus of Applied Sciences and Technology (Wichita, KS)

Enrollment Measures



^{*}Unduplicated 12-month headcount (2020-21), total FTE enrollment (2020-21), and full- and part-time fall enrollment (Fall 2021)

Number of Academic Awards



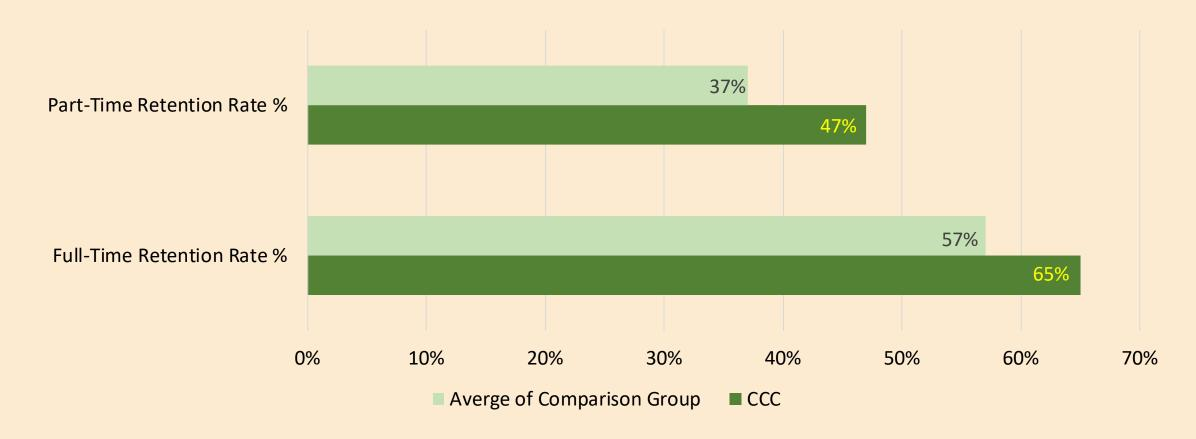
^{*}Integrated Postsecondary Education Data System (IPEDS): 2020-21, Award by level 2020-21.

Academic Year Tuition and Required Fees (Full-Time)



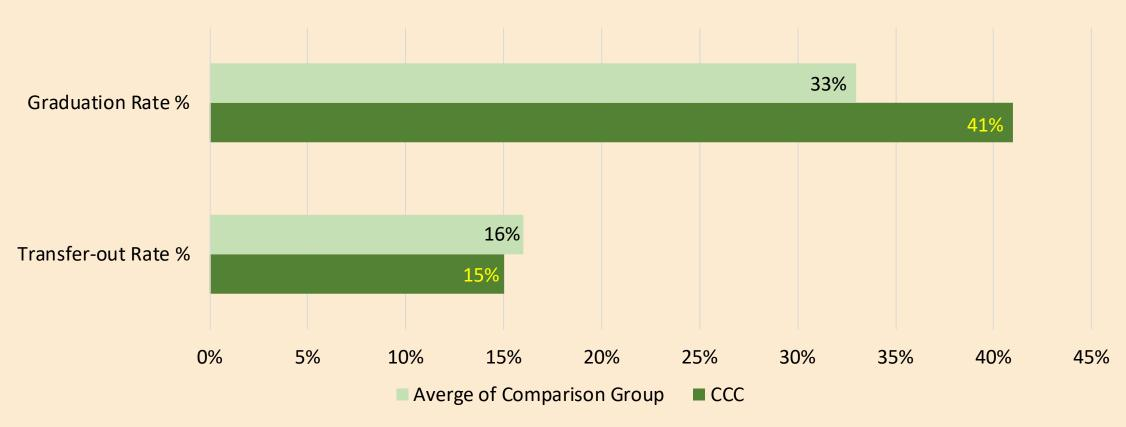
Integrated Postsecondary Education Data System (IPEDS): Fall 2021, 12-month Enrollment component and 2018-2022, Fall Enrollment component.

Retention Rates for First-Time, Full-Time Award Seeking Students



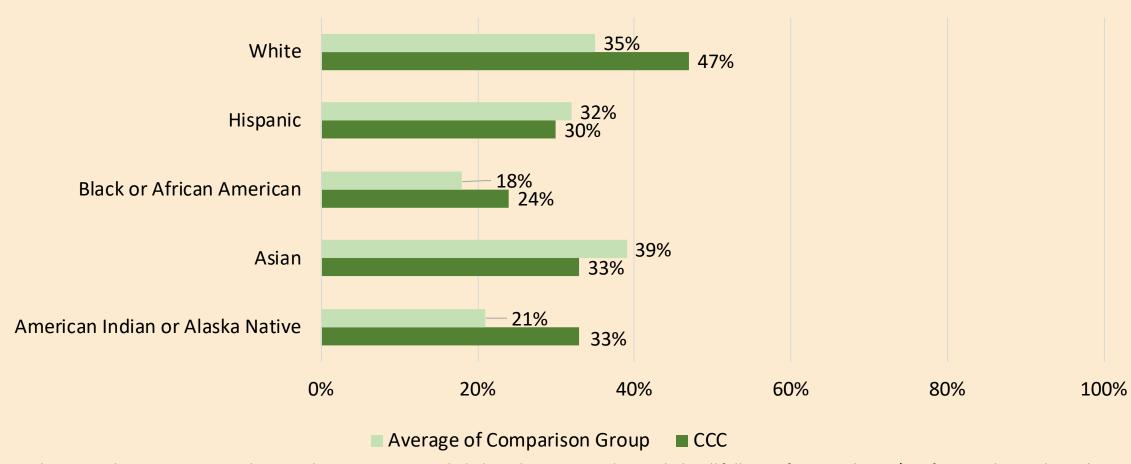
NOTE: Retention rates are measured from the fall of first enrollment to the following fall. Academic reporting institutions report retention data as of the institution's official fall reporting date or as of Spring 2022.

Graduation Rates & Transfer Out rates for First-Time, Full-Time Award Seeking Students in 150% of time



NOTE: Graduation rate cohort includes all full-time, first-time degree/certificate-seeking undergraduate students. Graduation and transfer-out rates are the Student Right-to-Know rates. IPEDS Winter 2018 Cohort as of Winter 2022, Graduation Rates component.

Graduation Percentage Rates by Race for First-Time, Full-Time Award Seeking Students in 150% of time



NOTE: Only races with representative graduates in the give year were included, Graduation rate cohort includes all full-time, first-time degree/certificate-seeking undergraduate students. Graduation and transfer-out rates are the Student Right-to-Know rates. IPEDS Winter 2021-22, Graduation Rates component (other categories had limited or no representatives an were excluded due to chart space)

