Central Community College Enrollment Trends 2022-23

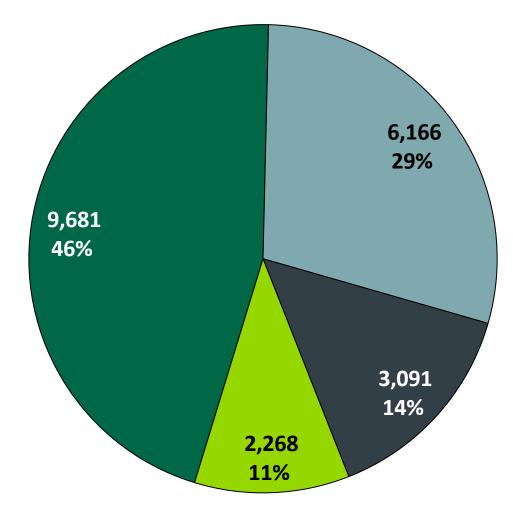
CREATED BY THE OFFICE OF INSTITUTIONAL EFFECTIVENESS

PRESENTED TO THE BOARD OF GOVERNORS BY

CANDACE WALTON, PHD. VICE PRESIDENT OF INNOVATION & INSTRUCTION, CAO



Student Headcount By Program Type

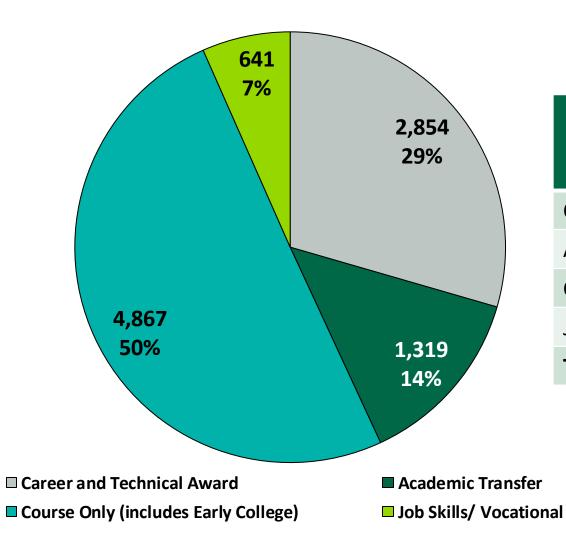


| Credit Programs | NCR ₁ | AVO/REC₂ | ABE/ESL/ GED₃ | Total ⁴ |
|--------------------|------------------|----------|------------------|--------------------|
| 9,681 | 6,166 | 3,091 | 2,268 | 21,206 |

¹ Non-Credit Reimbursable

- ² Avocational/ Recreational
- ³ Adult Basic Education/ English as a Second Language/ General Education Development
- ⁴ Students may be duplicated across programs

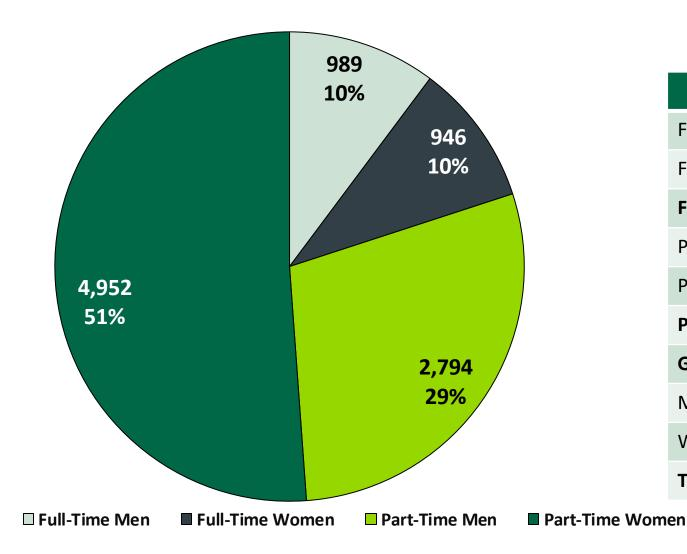
Credit Student Profile – Student Educational Goals



Educational Goals of Credit Students

| Program Type | 2022-23 Unduplicated Students | Percent |
|--------------------------------------|-------------------------------------|---------|
| Career and Technical Award | 2,854 | 29% |
| Academic Transfer | 1,319 | 14% |
| Course Only (includes Early College) | 4,867 | 50% |
| Job Skills/ Vocational | 641 | 7% |
| Total | 9,681 | 100% |

Credit Student Profile – Enrollment and Gender

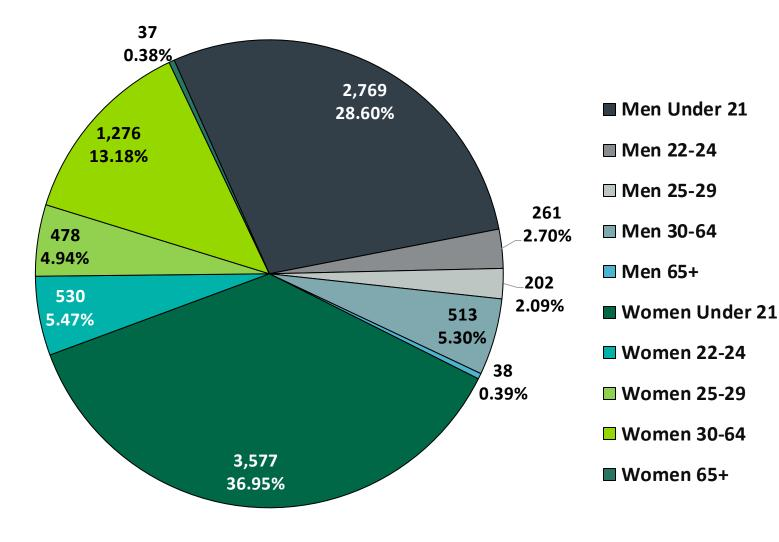


Credit Students By Enrollment Status & Gender

| Enrollment Status/ Gender | 2022-23 |
|-------------------------------|---------|
| Full-Time Men, Unduplicated | 989 |
| Full-Time Women, Unduplicated | 946 |
| Full-Time Subtotal | 1,935 |
| Part-Time Men, Unduplicated | 2,794 |
| Part-Time Women, Unduplicated | 4,952 |
| Part-Time Subtotal | 7,746 |
| GENDER | |
| Men Subtotal | 3,783 |
| Women Subtotal | 5,898 |
| TOTAL | 9,681 |

Credit Student Profile – Gender and Age

Average Age: 24



Credit Students by Gender and Age Group

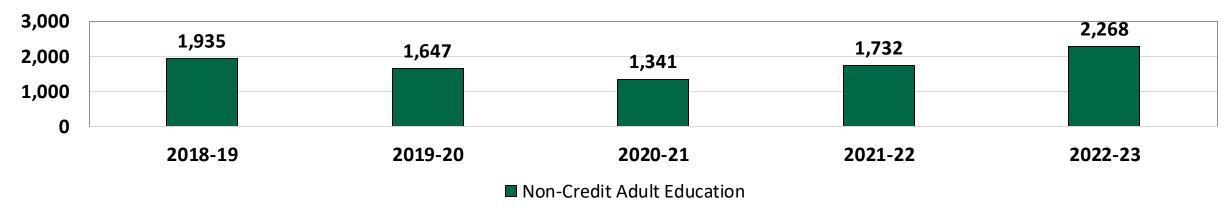
| Gender/ Age Group | 2022-23 |
|-------------------|---------|
| Men Under 21 | 2,769 |
| Men 22-24 | 261 |
| Men 25-29 | 202 |
| Men 30-64 | 513 |
| Men 65+ | 38 |
| Women Under 21 | 3,577 |
| Women 22-24 | 530 |
| Women 25-29 | 478 |
| Women 30-64 | 1,276 |
| Women 65+ | 37 |
| TOTAL | 9,681 |

Adult Education - Summary

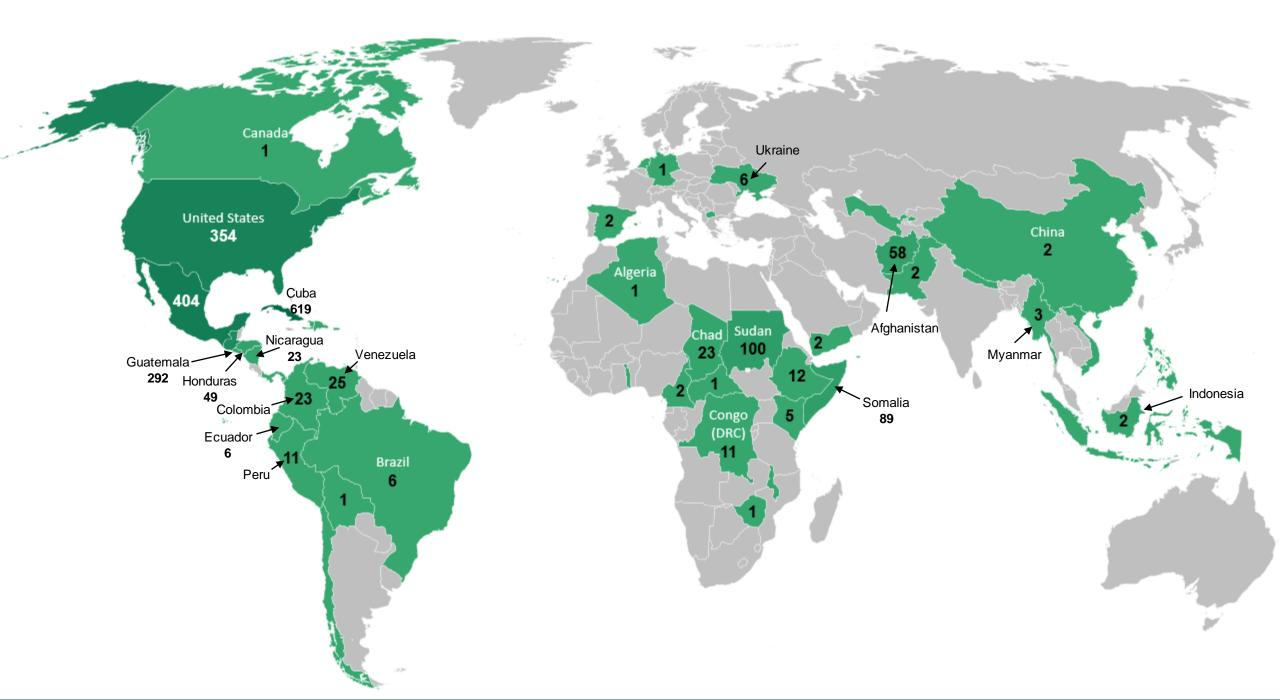
2,268 Adult Education students in 2022-23

Education Level

- 1,711 Low ABE (Up to and including 5th grade)
 - Includes 1,669 ESL and 42 ABE students
- 243 Intermediate ABE (6th 8th grade)
- 184 Adult Secondary ABE (9th 12th grade)
 - 64 passed tests to obtain the GED
- 130 Level undefined (did not complete placement test)
- 96,190 student contact hours
- Our students originate for 49 different countries and speak 51 languages other English.







Questions???

